Pasta Processing Plant

Rotary Level Indicators ILT







Description



ILT-type Bin Level Indicators have been designed for electric signalling by rotary action of minimum or maximum material level inside bins, hoppers or silos.



Function



As long as material is present, the paddle of the ILT Bin Level Indicator does not rotate. As soon as the material level sinks below the paddle radius, rotation restarts activating other system components. The top or side-mounted indicators are commonly used for materials having a bulk density ranging between 0.5t/m³ (0.02 lb per cu in) and 2t/m³ (0.08 lb per cu in).

Application



Typically ILT Rotary Level Indicators are fitted on the vertical walls of a bin, silo or hopper at the desired maximum or minimum level.

Equipped with an extension rod, they can also be mounted vertically into the roof plate.

Benefits



- ✓ No contact between product and casing;
- ✓ Zone 20 /21 ATEX-certified;
- ✓ Adjustable via reset of force spring in 3 positions;
- ✓ Double-threaded fitting ensures system compatibility;
- ✓ Use with different materials in one single configuration;
- Easy and quick installation and replacement;
- ✓ Compact overall dimensions;
- Lightweight due to casing in aluminium alloy;
- ✓ Maintenance-free;
- ✓ Cost-effective.





Pasta Processing Plant

Rotary Level Indicators ILT

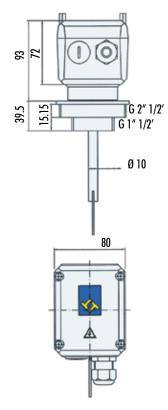


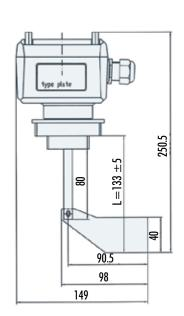
Technical Features / Performance

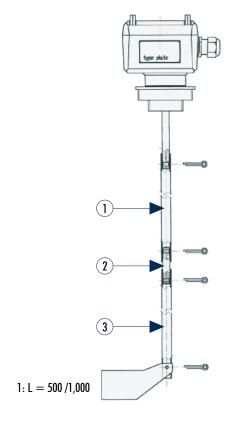
- Voltages available: 24 V 48 V (AC), 50-60 Hz; 110 V 230 V (AC), 50-60 Hz; 24 V (DC)
- Signal output: Floating microswitch AC max. 250 V, 2 A
- ► Standard connection: thread G 1½" G 2½"
- Enclosure: IP 66
- ► Working temperature inside vessel: 20°C to 80°C (- 4°F to 178°F)
- Vessel maximum pressure: max. 0.8 bar (12 PSI)
- Threaded fittings material: plastic
- Rotating shaft and measuring paddle material: 304 stainless steel
- Casing material: aluminium alloy
- Speed of measuring paddle: 1 rpm
- Friction clutch protection of the gearing from impacts of the measuring paddle
- ► Self-opening double-paddle for light materials
- Flanged connection as option
- Modular shaft extension up to 3 metres (10 ft)
- External light

Overall Dimensions











wamgroup

This datasheet might not show the complete range but only the models specialised for the application.