**MGL - NON CONTACT RFID LOCKING SWITCH** 

## Non Contact RFID Locking Switch Type: MGL

#### SPECIAL FEATURES:







Heavy Duty or Medium holding force versions

Available in Stainless Steel 316 (with Stainless Magnet), robust Plastic or Die-Cast Metal Will operate with most Safety Relays to achieve up to PLe/Cat 4 to ISO13849-1

**RFID Master Coded or Unique Coding** 



#### **DESCRIPTION:**

The MGL range of Non Contact RFID Coded switches has been developed in order to provide and maintain a high level of functional safety whilst providing a reliable magnetic door interlock.

Flexibility for holding force is provided by the provision of 2 different switch sizes - Heavy Duty (1100N (F1Max) Stainless Steel, 1500N (F1Max) Plastic and Die Cast) and Medium Duty (600N (F1Max) Stainless Steel, 1000N (F1Max) Plastic and Die Cast) to cover all applications.

Coding is achieved by using magnetic and RFID techniques and both principles need to be satisfied for the switch to operate safely.

The MGL range will connect to the majority of popular standard safety relays to achieve up to PLe/Category 4 to ISO13849-1.

Offered in Stainless Steel 316, high specification robust Plastic or Die-Cast Metal housings the MGL switch can be used in almost any environment including high pressure cleaning following contact with foreign particles.

The Stainless Steel 316 version has been designed with a Stainless Steel magnet and IP69K rating making it suitable for CIP and SIP processes.

#### **RFID CODING OPTIONS:**

The RFID coding is offered in two types and can be either coded by series or uniquely coded.

Type 1: Master Code - by series (any actuator will operate any switch) this is used when unique door activation is not required, but the benefit of RFID makes it virtually impossible to be overridden or by-passed by simple means.

Type 2: 32,000,000 Unique Codes - the switch is factory set and used when unique activation is required in areas where there are many interlocked doors and security of individual areas is required.

The MGL combines magnetic sensing and RFID technology to provide non contact operation and high anti-tamper coding. In addition an electromagnet is used to lock machine guards.

Only when the actuator is in the correct position can the lock be achieved and the safety outputs closed.

The switch provides two safe switching outputs for use with popular safety relays as well as a semi conductor auxiliary signal to indicate the door position.

There are 2 LEDs that offer 5 diagnostic functions to the user.

The switch is "Power to Lock" and therefore consideration must be given in the event of a power failure to machines where a run down time is present before the hazard is removed.

## CONNECTION EXAMPLE:



#### **FUNCTIONAL SPECIFICATIONS:**

Heavy Duty: 1100N S/Steel, 1500N Plastic and Die Cast Medium Duty: 600N S/Steel, 1000N Plastic and Die Cast (All values quoted are F1Max.)

2NC Safety Outputs overload protected

1NO Auxiliary Output for indication of door open

No moving parts - high switch life and provides resistance to Shock and Vibration

Offered in: Stainless Steel 316 (with Stainless Steel Magnet), High Specification and robust Polyester housings, or Die Cast Metal.

## Non Contact RFID Locking Switch Type: MGL

#### **FEATURES:**

Heavy Duty or Medium Duty holding forces available (comprising 6 models - 2 Stainless Steel, 2 High Specification Plastic and 2 Die-Cast Metal).

RFID provides a high degree of anti-tamper - virtually impossible to override.

Uniquely coded RFID or Series Coded RFID available - depending upon user's risk assessment for application.

The actuator (plastic or stainless steel) has been designed to be flexible and therefore has a degree of tolerance to misalignment.

Able to connect to most popular safety relays to achieve up to PLe and Cat.4 for ISO3849-1.

Connect up to 20 switches in series.

Ability to connect other switches and E-Stops in series.

Stainless Steel 316 model available for food processing applications (IP69K rating).

Unique triggering of solenoid latching mechanism to maintain close control of actuator position.

Choices of 8-core cable or M12 guick connect (QC).

Remanence magnetization holding technique acts as a light magnetic latch after unlocking.








Shown in Guard Open position. Yellow LED indicates OPEN.



Shown in Guard Closed position.

Green LED indicates CLOSED.



#### LED OPERATION & SWITCH STATUS INDICATION:

The MGL switch uses 2 LEDs to indicate all the different possible switch states.

The LEDs are in a clearly visible location at either side of the cable exit point.

SWITCH STATUS	GUARD	GREEN LED	YELLOW LED
Locked	Closed	Steady	Off
Solenoid Power OFF (Unlocked)	Closed	Flashing	Off
Guard Open	Open	Off	Steady
Door Forced Open	Open	Off	Flashing



#### SPECIFICATIONS:

Standards: ISO14119 EN60947-5-3 EN60204-1 ISO13849-1

EN62061 UL508

Safety Classification and Reliability Data:

Minimum switched current: 10V.dc 1mA 250V ac Dielectric Withstand: Insulation Resistance: 100 Mohms Switching Distance: Sao 1mm Close 10mm Open Switching frequency: 1.0 Hz maximum

200mm/m to 1000mm/s Approach speed: = Plastic Body material:

MGL-\*M = Die-Cast Metal MGL-\*SS = Stainless Steel 316

Temperature Range: -25C to +40C IP67 **Enclosure Protection:** 

Cable Type: PVC 6 or 8 core 6mm OD Mounting Bolts: 2 x M5 Tightening torque 1.0 Nm

Mounting Position:

## Characteristic Data according to IEC62061 (used as a sub system):

Safety Integrity Level

PFH (1/h) 4.77E-10 Corresponds to 4.8% of SIL3 PFD 4.18E-05 Corresponds to 4.2% of SIL3

Proof Test Interval T<sub>1</sub> 20a

### Characteristic Data according to EN ISO13849-1:

e If both channels are used in combination with a Performance Level SIL3/PLe control device

Cat4 Category 1100a Diagnostic Coverage DC  $d_{op} = 365d$ Number of operating days per year: Number of operating hours per day:

> B<sub>10</sub>d not mechanical parts implemented

When the product is used deviant from these assumptions (different load, operating frequency, etc.) the values have to be adjusted accordingly.

8-CORE 2M, 5M, 10M CABLE	CONDUCTOR COLOURS
ORANGE SOLENOID SUPPLY 24Vdc	Blue
BROWN NO AUX	Red
YELLOW SAFETY	Orange
GREEN OUTPUT 2	Black
WHITE SAFETY	White
BLACK OUTPUT 1	Yellow
-BLUE EXTERNAL	Green
+RED SUPPLY 24Vdc	Brown

TONCTION
0Vdc
24Vdc
Lock Applied (24Vdc)
Safety Output 1
Safety Output 1
Safety Output 2
Safety Output 2
Auxiliary Signal



FEMALE QC LEADS LENGTH SALES NUMBE	:R
M12 8 Way 5m (15ft) 140101	
M12 8 Way 10m (30ft) 140102	



Pin view from Switch
on flying lead 250mm (10")

Quick Connect (QC) M12 8 Way Male	Switch Circuit
3	0Vdc
2	24Vdc
8	Lock Applied (24Vdc)
7	Safety Output 1
1	Safety Output 1
4	Safety Output 2
6	Safety Output 2
5	Auxiliary Signal

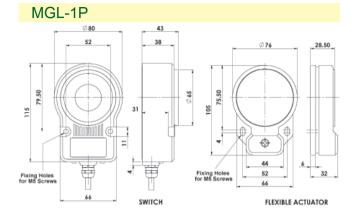
# Non Contact RFID Locking Switch Type: MGL

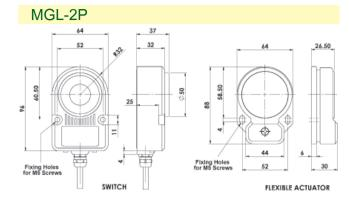
## **DIMENSIONS:**

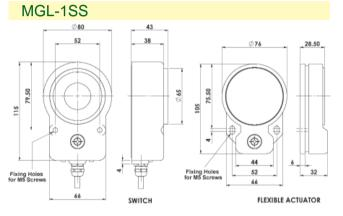


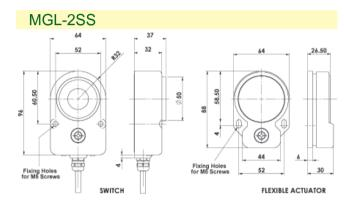


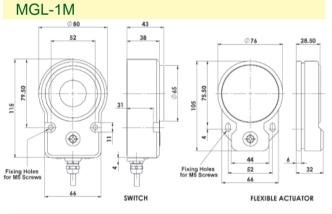


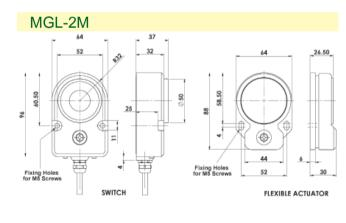


























MGL-2M

**PLASTIC VERSIONS:** 

1500N

1000N

MGL-2P

MGL-1P

MGL-2SS

# Non Contact RFID Locking Switch Type: MGL







### STAINLESS STEEL VERSIONS:

SALES NUMBER	UNIQUELY CODED (every switch - unique activation)	CABLE LENGTH
462001	MGL-1SS-U	5m
462002	MGL-1SS-U	10m
462003	MGL-1SS-U	QC-M12
	Replacement Actuator not available	

SALES NUMBER	UNIQUELY CODED (every switch - unique activation)	CABLE LENGTH
460001	MGL-2SS-U	5m
460002	MGL-2SS-U	10m
460003	MGL-2SS-U	QC-M12

Replacement Actuator not available



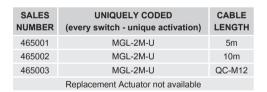
SALES NUMBER	MASTER CODED (same code every switch)	CABLE LENGTH
462004	MGL-1SS-M	5m
462005	MGL-1SS-M	10m
462006	MGL-1SS-M	QC-M12
462102	Replacement Actuator (Master Code)	



SALES NUMBER	MASTER CODED (same code every switch)	CABLE LENGTH
460004	MGL-2SS-M	5m
460005	MGL-2SS-M	10m
460006	MGL-2SS-M	QC-M12
460102	Replacement Actuator (Master Code)	

#### **DIE-CAST METAL VERSIONS:**

SALES NUMBER	UNIQUELY CODED (every switch - unique activation)	CABLE LENGTH
464001	MGL-1M-U	5m
464002	MGL-1M-U	10m
464003	MGL-1M-U	QC-M12
	Replacement Actuator not available	





SALES NUMBER	MASTER CODED (same code every switch)	CABLE LENGTH
464004	MGL-1M-M	5m
464005	MGL-1M-M	10m
464006	MGL-1M-M	QC-M12
464102	Replacement Actuator (Master Code)	



SALES NUMBER	MASTER CODED (same code every switch)	CABLE LENGTH
465004	MGL-2M-M	5m
465005	MGL-2M-M	10m
465006	MGL-2M-M	QC-M12
465102	Replacement Actuator (Master Code)	

## PLASTIC VERSIONS:

SALES NUMBER	UNIQUELY CODED (every switch - unique activation)	CABLE LENGTH
463001	MGL-1P-U	5m
463002	MGL-1P-U	10m
463003	MGL-1P-U	QC-M12
	Replacement Actuator not available	

SALES NUMBER	UNIQUELY CODED (every switch - unique activation)	CABLE LENGTH
461001	MGL-2P-U	5m
461002	MGL-2P-U	10m
461003	MGL-2P-U	QC-M12
	Replacement Actuator not available	



SALES NUMBER	MASTER CODED (same code every switch)	CABLE LENGTH
463004	MGL-1P-M	5m
463005	MGL-1P-M	10m
463006	MGL-1P-M	QC-M12
463102	Replacement Actuator (Master Code)	



SALES NUMBER	MASTER CODED (same code every switch)	CABLE LENGTH
461004	MGL-2P-M	5m
461005	MGL-2P-M	10m
461006	MGL-2P-M	QC-M12
461102	Replacement Actuator (Master Code)	

Ordering example: MGL-2P Uniquely Coded with 5m cable: Order Part Number: 461001

Ordering example: MGL-2SS Master Coded with 5m cable: Order Part Number: 460004